


Technical Information Sheet



Insulation Attachment Patterns

Item Description

Fastening Patterns

Description

The diagrams below show the required patterns for proper placement of approved fasteners and plates for insulation on Standard Elevate 55 mph Roofing Systems.

The most common fastener density and pattern requirements are shown on this technical information sheet. Certain specifications may call for increased densities of fasteners in the perimeters and corners of roofs. For non-standard fastener densities, contact Elevate Technical Services at 800-428-4511 or visit the Elevate Website at www.holcimelevate.com.

| Fastening Rates for Insulation in Adhered Membrane Single-Ply Systems ¹ | | | | | |
|--|-------------|---|---|--|--|
| Red Shield Warranty | Thickness | Insulation | Insulation/Substrate Attachment ² Min. # of Fasteners per | | |
| | | | 4' x 8' boards | | |
| | 1/4" | DensDeck® Prime | 12 | | |
| | 1/2" | | 8 | | |
| | 5/8" | | 8 | | |
| | 1/4" | Securock® | 10 | | |
| | 1/2" | | 8 | | |
| | 5/8" | | 8 | | |
| | 1/4" | DEXcell FA™ Glass Mat | 12 | | |
| | 1/2" | | 8 | | |
| 55 mph (25 Year Max.) ³ | 5/8" | | 8 | | |
| | 7/16" | DEXcell Cement Board | 10 | | |
| | 5/8" | DEACER Cement Board | 8 | | |
| | 5/8" | DEXcell FA VSH™ Glass Mat | 8 | | |
| | 1/2" | ISOGARD HD | 12 | | |
| | 1/2" - 1.4" | ISOGARD GL/ISO 95+ GL Resista/ISOGARD CG | 16 | | |
| | 1.5" – 1.9" | | 12 | | |
| | ≥ 2" | | 8 | | |
| | 1.5" | ICOCARD UD Common d'i | 12 | | |
| | 2" | ISOGARD HD Composite | 8 | | |

December 16, 2024

Sales: (800) 428-4442 | Technical (800) 428-4511

TIS 950





| | 1.5" | HailCard/ISOCARD HC | 12 |
|--------------------------|------------------|--------------------------------------|----|
| | 2" | HailGard/ISOGARD HG | 8 |
| | 5/8" | DensDeck® StormX™ Prime ¹ | 8 |
| 55 mph (30 Year Max.) | Any Listed Above | | 16 |

NOTE:

- 1. Uplift requirements for the project may require increased fastening rates than those listed above. The rates listed in these tables are for warranty purposes only. Contact an Elevate representative for rates related to special warranty terms or conditions.
- Applications where adhesives are used to adhere insulations directly to the steel deck require that the deck be clean, smooth, dry, and
 free of all processing oils or other contaminants. Bead spacing in this type of application may be increased from those listed above.
 Contact an Elevate representative for further information.

| Maximum Warranty Term | Top Layer of Insulation | Number of Fasteners per Insulation Board ³ | | | | |
|-----------------------------|---|---|---------------|---------------|-----------------------------------|---------------|
| | | Thickness | No Air F | Retarder | With an Air Retarder ² | |
| | Insulation | | 4' x 4' Board | 4' x 8' Board | 4' x 4' Board | 4' x 8' Board |
| | | 1.0" - 1.4" | 4 | 5 | 8 | 16 |
| | ISOGARD GL / ISO 95+ GL or Resista /ISOGARD CG | 1.5" - 1.9" | 4 | 5 | 6 | 12 |
| | Resista/ISOGARD CG | 2.0" - 4" | 4 | 5 | 4 | 8 |
| | Dens Deck/ | 1/4" | 4 | 5 | 8 | 16 |
| | Dens Deck Prime | 1/2" | 4 | 5 | 6 | 12 |
| - | Securock | 5/8" | 4 | 5 | 4 | 8 |
| | DensDeck StormX Prime ⁴ | 5/8" | 4 | 5 | 4 | 8 |
| | | 1/4" | 4 | 5 | 8 | 16 |
| | DEXcell™ Glass Mat | 1/2" | 4 | 5 | 6 | 12 |
| | | 5/8" | 4 | 5 | 4 | 8 |
| Up to 25-Year | | 1/4" | 4 | 5 | 8 | 16 |
| | DEXcell FA Glass Mat | 1/2" | 4 | 5 | 6 | 12 |
| | | 5/8" | 4 | 5 | 4 | 8 |
| | DEV 110 | 7/16" | 4 | 5 | 5 | 10 |
| | DEXcell Cement Board | 5/8" | 4 | 5 | 4 | 8 |
| | DEXcell FA VSH Glass Mat | 5/8" | 4 | 5 | 4 | 8 |
| | HailGard / ISOGARD HG | 1.5" min. | 4 | 5 | 8 | 16 |
| | ISOGARD HD | 1/2" | 4 | 5 | 6 | 12 |
| | ISOGARD HD Comp. | 1" min. | 4 | 5 | 8 | 16 |
| | APA Rated OSB | 7/16" min. | 4 | 5 | 8 | 16 |
| Up to 20-Year | Structodek | 1/2" - 1" | 4 | 5 | 8 | 16 |

NOTE:

- 1. Rates in this table may differ from tested assemblies. In such a case the more stringent rate should be used. Rates in this table refer to minimum warranty requirements for a standard Red Shield 20 Year Warranty unless noted.
- 2. The use of an Air Retarder requires that the cover board/insulation pre-securement be increased to accommodate the added uplift the system may experience due to the retarder. Proper application details for the air retarder should be followed.
- 3. Uplift requirements for the project may require increased fastening rates than those listed above. The rates listed in these tables are for warranty purposes only. Contact an Elevate representative for rates related to special warranty terms or conditions.



December 16, 2024 Sales: (800) 428-4442 Technical (800) 428-4511

TIS 950 2



| Fastening Rates for Insulation in Metal Panel Roofing Systems ¹ | | | | | |
|--|---|-------------|---|--|--|
| Maximum | Top Layer of Insulation | on | Number of Fasteners per 4' x 8' Insulation Board ³ | | |
| Warranty Term | Insulation | Thickness | Immediate Panel Installation | Delayed Panel Installation with Underlayment ² | |
| | | 1.0" - 1.4" | 5 | 16 | |
| | ISOGARD GL / ISO 95+ GL or Resista /ISOGARD CG | 1.5" - 1.9" | 5 | 16 | |
| | Resista / ISSARID GG | 2.0" - 4" | 5 | 16 | |
| | Dens Deck/ | 1/4" | 5 | 16 | |
| | Dens Deck Prime | 1/2" | 5 | 16 | |
| | Securock | 5/8" | 5 | 16 | |
| | DensDeck StormX Prime ⁴ | 5/8" | 5 | 16 | |
| | | 1/4" | 5 | 16 | |
| | DEXcell™ Glass Mat | 1/2" | 5 | 16 | |
| | | 5/8" | 5 | 16 | |
| Up to 30-Year | | 1/4" | 5 | 16 | |
| | DEXcell FA Glass Mat | 1/2" | 5 | 16 | |
| | | 5/8" | 5 | 16 | |
| | DEXcell Cement Board | 7/16" | 5 | 16 | |
| | DEXCell Cellient Board | 5/8" | 5 | 16 | |
| | DEXcell FA VSH Glass Mat | 5/8" | 5 | 16 | |
| | HailGard / ISOGARD HG | 1.5" min. | 5 | 16 | |
| | ISOGARD HD | 1/2" | 5 | 16 | |
| | ISOGARD HD Comp. | 1" min. | 5 | 16 | |
| | APA Rated OSB | 7/16" min. | 5 | 16 | |
| | Plywood | 1/2" | 5 | 16 | |

NOTE:

- 1. Rates in this table may differ from tested assemblies. In such a case the more stringent rate should be used. Rates in this table refer to minimum warranty requirements for a standard Red Shield Warranty up to 30 Year unless noted.
- 2. The use of an approved underlayment requires that the cover board/insulation pre-securement be increased to accommodate the added uplift the system may experience due to the underlayment. Proper application details for the underlayment should be followed.
- 3. Uplift requirements for the project may require increased fastening rates than those listed above. The rates listed in these tables are for warranty purposes only. Contact an Elevate representative for rates related to special warranty terms or conditions.
- 4. Exposure times vary based on approved Clad-Gard underlayment. Clad-Gard MA (mechanically attached) and Clad-Gard SA (self-adhered) may be exposed up to 90 days. Clad-Gard R may be exposed up to 60 days.
- 5. When delayed installation occurs, Clad-Gard underlayment must be inspected and repaired to like new condition prior to installation of metal panel system.
- 6. See Elevate Metal Roofing System Design Guide, Application Guide and appropriate installation details for additional information.



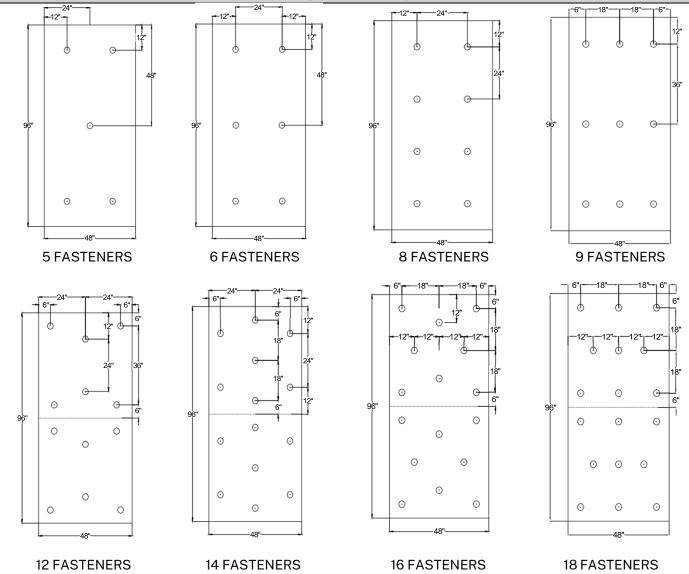
December 16, 2024 Sales: (800) 428-4442 | Technical (800) 428-4511

TIS 950 3



Fastening Patterns: Representing 4' x 8' insulation boards

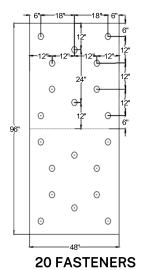
Please refer to the above-mentioned attachment patterns for a specific board attachment rate.



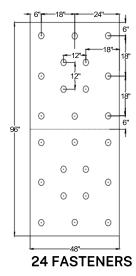


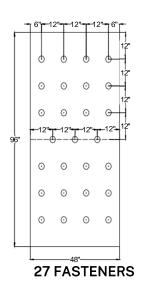
Fastening Patterns Continued: Representing 4' x 8' insulation boards

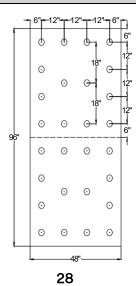
Please refer to the above-mentioned attachment patterns for a specific board attachment rate.



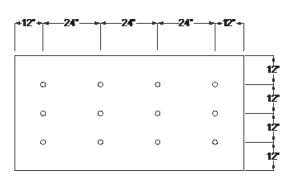
FASTENERS







32 FASTENERS



FM Global Fastening Pattern for 1-90 Attachment of ISOGARD HD Cover Board

Please contact Holcim Technical Services at 800-428-4511 for further information.

This sheet is meant to highlight Elevate products and specifications and is subject to change without notice. Holcim takes responsibility for furnishing quality materials that meet published Elevate product specifications or other technical documents, subject to normal manufacturing tolerances. Neither Holcim nor its representatives practice architecture. Holcim offers no opinion on and expressly refuses any responsibility for the soundness of any structure. Holcim accepts no liability for structural failure or resultant damages. Consult a competent structural engineer prior to installation if the structural soundness or structural ability to properly support a planned installation is in question. No Holcim representative is authorized to vary this disclaimer.

December 16, 2024

Sales: (800) 428-4442 | Technical (800) 428-4511

TIS 950

